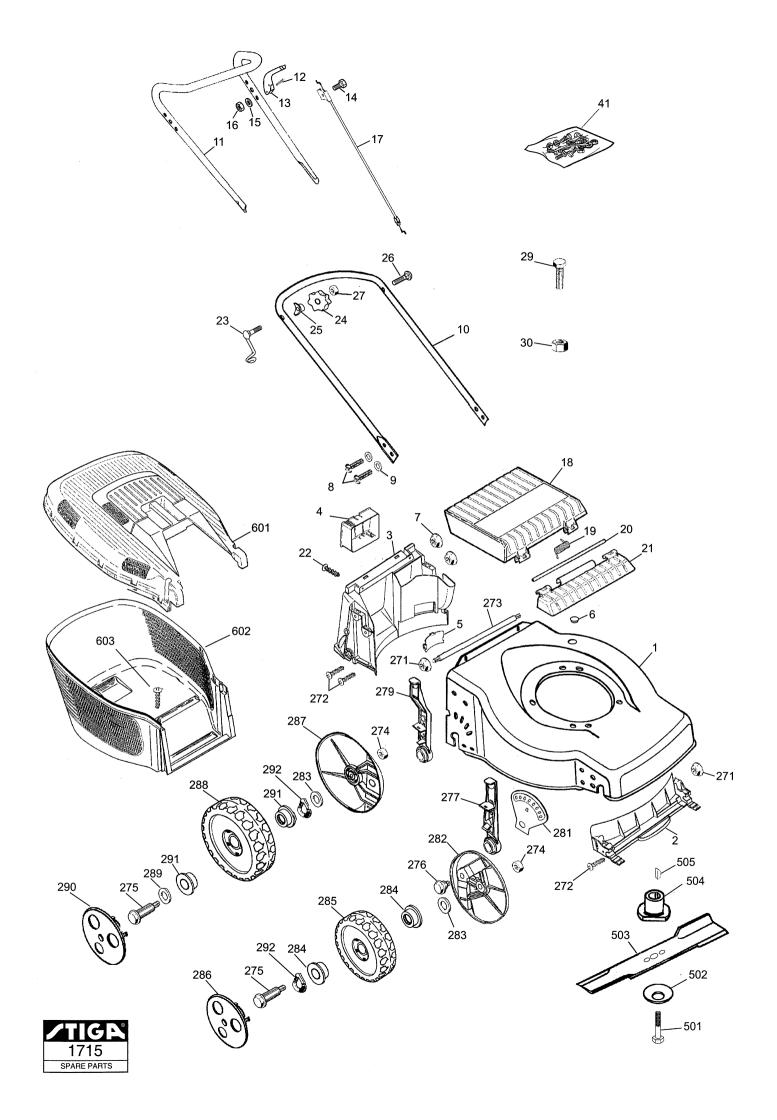
Genuine Spare Parts



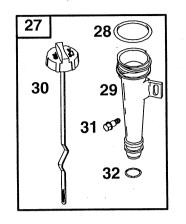


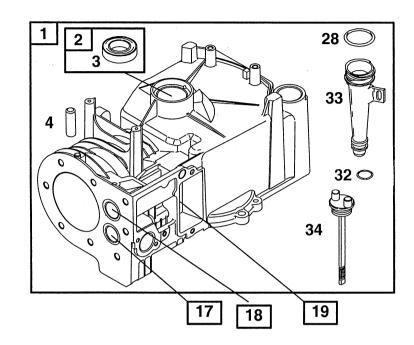


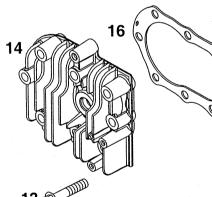
GRÄSKLIPPARE LAWN MOWERS

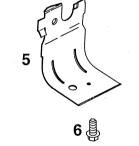
Utgåva Bildr Issue Pictu	nr COLLECTOR 4 ure No	COLLECTOR 45 COLLECTOR 45			
2004-12 1715	5			100	
Pos. Antal/Qua	antity Art nr	Benämning	Description S	Sats Anmärknin	g
	Part No		к	Kit Notes	-
$\begin{array}{c c c c c c c c c c c c c c c c c c c $	Art nr Part No 1117-1308-01 1117-3007-01 1117-3008-01 1117-3008-01 1117-3008-01 1117-3008-01 1117-1148-01 1136-1400-01 1117-131-01 1117-1364-01 9699-0028-02 1136-1411-01 1136-1414-01 9595-0258-00 1117-3221-01 1117-3221-01 1117-155-01 9997-0635-12 9699-0025-02 9799-0631-02 1136-1512-01 1117-1156-01 1117-1155-01 9836-9516-12 1136-0747-01 1117-3194-01 1136-0620-01 9739-0831-02 9997-0830-16 9739-0831-02 9997-0830-16 9739-0831-22 1136-1415-01 1117-1219-01 9716-0831-02 1117-3164-01 1117-3261-01 1117-3261-01 1117-128-01 1117-3136-01	Kåpa-gul Ledplåt-främre Ledplåt-bakre Batterihållare Lock	K Deck-yellow Baffle- front Baffle- rear Battery holder Cap Cap Nut Screw Flat washer Handlebar- lower part Handlebar- lower part Locating pin OPC lever Screw Washer Nut Engine brake cable Rear flap-yellow Spring- rear flap Shaft Flap holder- yellow Screw Screw Screw Nut Screw Reinforcement Nut Screw Reinforcement Nut Schoulder bolt Shoulder bolt Sho	Kit Notes	Ig
286 2 287 2 288 2 289 2 290 2 291 4 292 4 501 1 502 1 503 1 504 1 505 1 601 1 602 1	1117-3259-01 1111-3238-01 9699-0037-02 1111-2815-01 9549-0053-00 9694-0003-00 1136-0616-01 1117-1065-01 1111-9116-01 1111-9074-01 9600-0014-00 1117-1157-01	Navkapsel- gul Hjulsköld Bricka Navkapsel- gul Kullager Bricka Bult Tallriksbricka Kniv fäste Kil Uppsamlarlock- gul Uppsamlare- underdel	Hub cap- yellow		

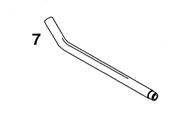
15 🍚

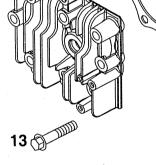


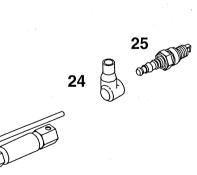


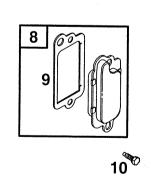


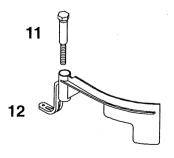






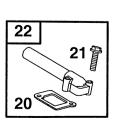






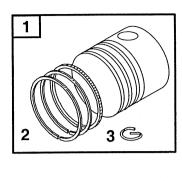


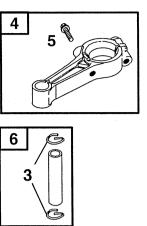
23

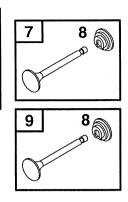


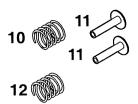


		Jalaic	-guo			ENGINES				
	Issue	e Picture No		Picture No		Ssue Picture No 10D902 10D902 CYLINDER			Sida Page 384	
	Pos. Fig.	10D 902-	10D 902- 0153	uantity	Art nr Part No	Benämning		Sats <it< td=""><td>Anmärkning Notes</td></it<>	Anmärkning Notes	
x x x x x x x x	A01 A02 A03 A04 A05 A06 A07 A08 A09 A10 A11 A12 A13 A14 A15 A16 A17 A17 A18 A19 A19 A20 A21 A22 A22 A22 A22 A22 A22 A22 A23 A24 A25 A24 A25 A24 A25 A24 A25 A22 A23 A24 A25 A27 A28 A27 A27 A28 A27 A27 A28 A27 A27 A28 A27 A27 A27 A27 A27 A27 A27 A27 A27 A27	$\begin{array}{cccccccccccccccccccccccccccccccccccc$	$\begin{array}{cccccccccccccccccccccccccccccccccccc$		399164 699653 399269 299819 690345 691245 495785 699640 272602 695890 691666 691107 691912 691640 691697 690386 692889 692288 698717 691702 699642 691701 699641 231348 63709 699643 270345 699643 270345 699649 691111 693446 699644 1111-9029-01 66538 9400-0225-00 69140 691320 69102 691876 691320 691913	Cylinder kpl. Cylinder kpl. Bussning. Tätningsring. Tapp. Skyddsplåt. Skruv. Rör	Gasket Gasket Gasket Gasket Screw Intake manifold Intake manifold Spark plug wrench Spark plug elbow Spark plug. Dipstick assy Seal Dipstick tube Dipstick Screw	S SS S	Champion J19LM	





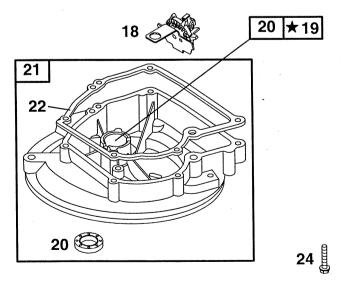




13 14 0 14 15

16 🖉





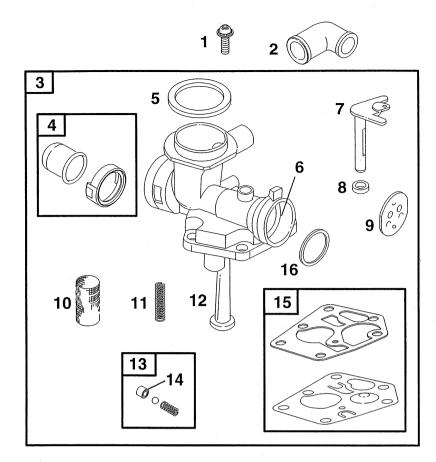
23 😂



31 ENGINE GASKET SET

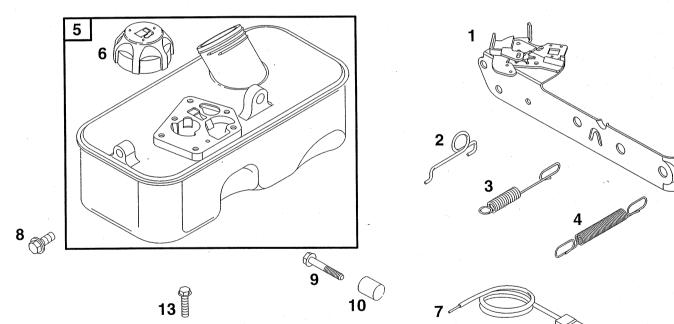


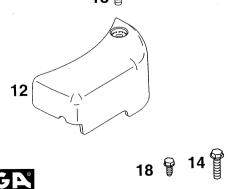
	Parts (Catalo	ogue			ENGINES					
	Utgå Issue 2004	e Picture No			Picture No 10D902 10D902				Sida Page 386		
	Pos. Fig.	10D 902-	10D 902- 0153	uantity	Art nr Part No	Benämning	Description	Sats Kit	Anmärkning Notes		
x x x	A01 A01 A01 A02 A02 A02 A02 A02 A03 A04 A04 A05 A06 A07 A08 A09 A10 A11 A12 A13 A14 A15 A16 A17 A18 A19 A20 A21 A22 A22 A22 A22 A23 A24 A31 A31	1111 1111 21 211121121111111 1111161	1 12 12 112112111111 1111116 1		498668 498670 498671 699657 498680 498681 498682 498683 699658 691588 496792 699654 691664 298908 298909 296676 692194 296677 690520 691762 690520 691471 499047 691805 222698 691998 691983 698690 293709 391483 395384 270895 270896 692218 691680 691662 298989 699933	Kolv kpl	Piston assy Piston assy Piston assy Piston assy Ring set Ring set Ring set Ring set Ring set Piston pin lock Connecting rod Connecting rod Screw Piston pin assy Piston pin assy Piston pin assy Exhaust valve Valve retainer Intake valve Valve spring Crankshaft Pin Timing gear Key Camshaft Oil slinger Bushing Oil seal Oil seal Oil seal Oil sump Crankcase gasket Crankcase gasket	S SSS	Standard .010" oversize .020" oversize Standard Standard .010" oversize .020" oversize .030" oversize Standard .005" oversize Standard .005" thick .009" thick .015" thick (Standard Märkta/marked S Märkta/marked S		



В

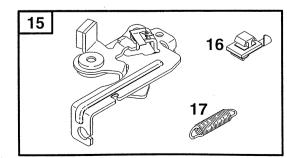
A





1273B SPARE PARTS

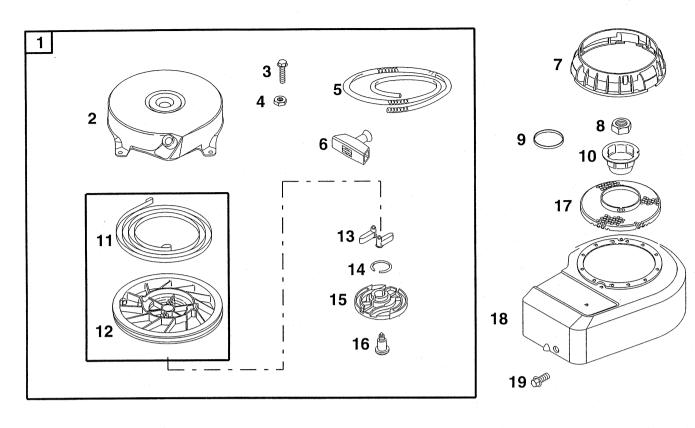
11 🕼



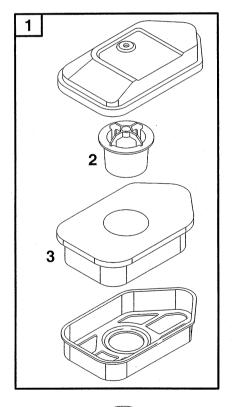


Parts Catalog	jue	ENGINES				
Utgåva Issue 2004-12	Bildnr Picture No 1273B	BRIGGS & ST 10D902 FÖRGASARE BRÄNSLETAN		BRIGGS & STRATTON 10D902 CARBURETTOR FUEL TANK	Sida Page 388	
Fig. 10D 1 902- 90	al/Quantity	Art nr Part No	Benämning	Description	Sats Kit	Anmärkning Notes
A01 4 A02 1 A03 1 A04 1 A05 1 A06 1 A07 1 A08 1 A09 1 A10 1 A11 1 A12 1 A13 1 A14 1 A15 1 A03 1 B01 1 B02 1 B03 1 B04 1 B05 1 B06 1 B07 1 B08 1 B10 1 B11 1 B12 1 B13 1 B14 2 B15 1 B16 1 B17 1 B18 1	4 1 <t< td=""><td>692200 692189 498811 494408 694394 271139 270344 691931 691321 691321 691837 691837 691839 496046 494409 691901 495770 695866 691446 690347 690251 690254 691859 494406 497929 692390 692198 691697 691633 690586 691349 691111 691146 691487 692310 692135 690859</td><td> Spjällaxel Dammtätning Gasspjäll Nät Fjäder Bränslerör Ventilsäte Säte Membran O- ring Reglageplåt Regulatorljäder Regulatorljäder Fjädder Bränsletank Tanklock Stoppkabel Skruv Distans Wireklämma Kåpa Skruv Skruv Broms Stoppkontakt Bromsfjäder </td><td>Grommet Carburettor assy</td><td></td><td></td></t<>	692200 692189 498811 494408 694394 271139 270344 691931 691321 691321 691837 691837 691839 496046 494409 691901 495770 695866 691446 690347 690251 690254 691859 494406 497929 692390 692198 691697 691633 690586 691349 691111 691146 691487 692310 692135 690859	 Spjällaxel Dammtätning Gasspjäll Nät Fjäder Bränslerör Ventilsäte Säte Membran O- ring Reglageplåt Regulatorljäder Regulatorljäder Fjädder Bränsletank Tanklock Stoppkabel Skruv Distans Wireklämma Kåpa Skruv Skruv Broms Stoppkontakt Bromsfjäder 	Grommet Carburettor assy		

A

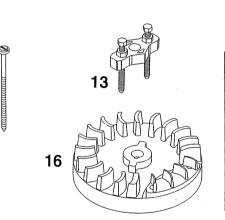


В

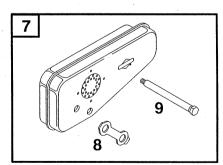


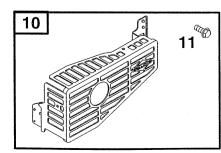


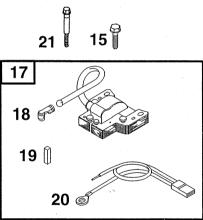


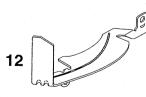


5





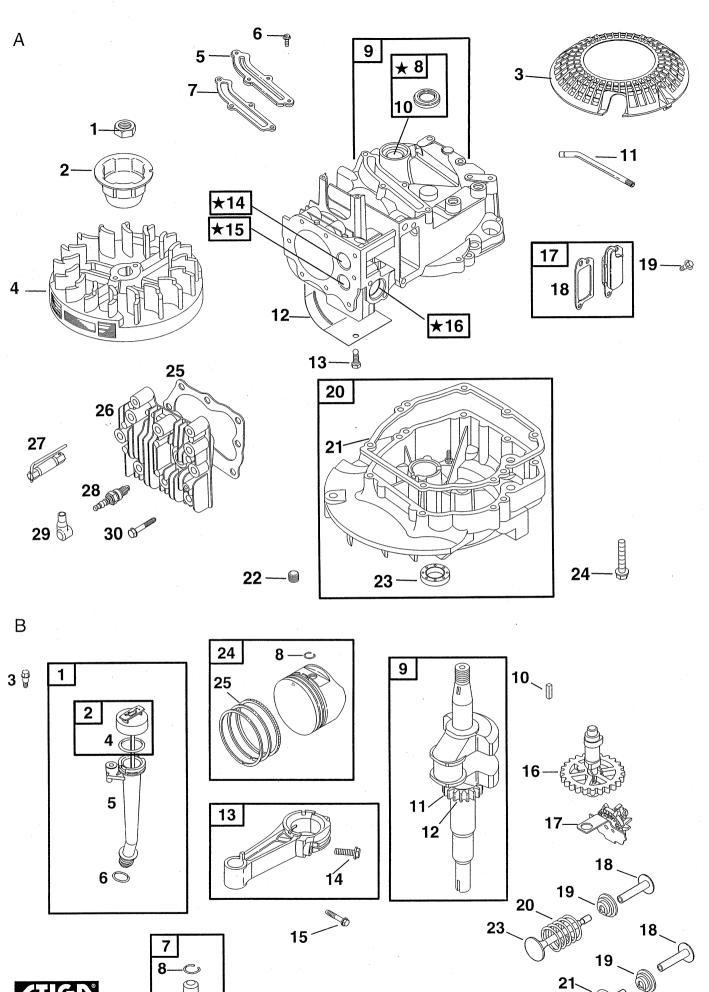








Ра	rts C	Catalo	ogue			ENGINES					
1	Jtgåv ssue 2004				ure No 10D902 10D902 START START				Sida Page 390		
	Pos. Fig.	10D 902-	10D 902- 0153	uantity	Art nr Part No	Benämning		Sats <it< th=""><th>Anmärkning Notes</th></it<>	Anmärkning Notes		
X AAAAAAAAAAAAAAAAAAAAAAAAAAAAAAAAAAAA	01 02 03 04 05 06 07 08 09 10 11 12 13 14 15 16 17 17 18 19 01 02 03 04 05 06 07 08 9 10 11 12 13 14 15 16 17 17 18 19 01 02 03 04 05 06 07 08 9 10 11 12 13 14 15 16 17 17 18 19 01 02 03 04 05 06 07 08 9 10 11 12 13 14 15 16 17 17 18 19 01 02 03 04 05 06 07 08 9 10 11 12 13 14 15 16 17 17 18 19 01 02 03 04 05 07 08 9 10 11 12 13 14 15 16 17 17 18 19 01 02 03 04 05 07 08 9 10 11 12 13 14 15 16 17 17 18 19 01 02 03 04 05 07 08 9 10 11 12 13 14 15 16 17 18 19 02 03 04 05 07 08 9 10 11 12 13 14 15 16 17 18 19 20 10 11 12 13 14 15 16 17 18 19 20 10 11 12 13 14 15 16 17 18 19 20 10 11 12 13 14 15 16 17 18 19 20 1 11 12 13 14 15 16 17 18 19 20 1 11 12 13 14 15 16 17 18 19 20 1 11 12 13 14 15 16 17 18 19 20 1 11 12 13 14 15 16 17 18 19 20 1 11 12 13 14 15 16 17 18 19 20 1 11 11 15 15 15 15 15 15 15	11441 11111121111 131 11 111121211112111	1 1 4 4 1 1 1 1 1 1 1 1 1 1 3 1 1 1 1 1 1 1 2 1 2 1 2 1 1 1 1 2 1 2 1		499706 692144 690837 690800 692259 697316 691915 691348 690662 694420 691236 499901 281505 691855 692299 691696 691235 699850 691484 692198 493492 698472 691911 272235 698369 271139 691417 692307 691179 691413 494896 690664 691209 19069 690482 691061 692009 496914 493880 222698 398808 691107	Start kpl	Rewind starter	S			



1274 SPARE PARTS 21_ 22_____